





TS -2.048M

Nominal Frequency 2.048MHz

Pin 1 Connection
Tri-State (High Impedance)

Duty Cycle 50 ±10(%)

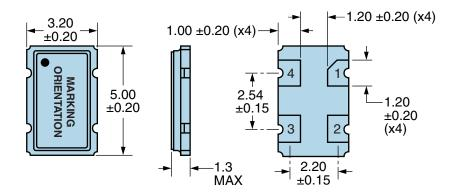
Operating Temperature Range - 0°C to +70°C


ELECTRICAL SPECIFICATIONS		
Nominal Frequency	2.048MHz	
Frequency Tolerance/Stability	±25ppm Maximum (Inclusive of all conditions: Calibration Tolerance at 25°C, Frequency Stability over the Operating Temperature Range, Supply Voltage Change, Output Load Change, 1st Year Aging at 25°C, Shock, and Vibration)	
Aging at 25°C	±5ppm/year Maximum	
Operating Temperature Range	0°C to +70°C	
Supply Voltage	3.3Vdc ±0.3Vdc	
Input Current	35mA Maximum (No Load)	
Output Voltage Logic High (Voh)	2.7Vdc Minimum (IOH = -8mA)	
Output Voltage Logic Low (Vol)	0.5Vdc Maximum (IOL = +8mA)	
Rise/Fall Time	6nSec Maximum (Measured at 20% to 80% of waveform)	
Duty Cycle	50 ±10(%) (Measured at 50% of waveform)	
Load Drive Capability	30pF Maximum	
Output Logic Type	CMOS	
Pin 1 Connection	Tri-State (High Impedance)	
Tri-State Input Voltage (Vih and Vil)	70% of Vdd Minimum to enable output, 20% of Vdd Maximum to disable output, No Connect to enable output.	
Absolute Clock Jitter	±250pSec Maximum, ±100pSec Typical	
One Sigma Clock Period Jitter	±50pSec Maximum, ±40pSec Typical	
Start Up Time	10mSec Maximum	
Storage Temperature Range	-55°C to +125°C	

ENVIRONMENTAL & MECHANICAL SPECIFICATIONS		
Fine Leak Test	MIL-STD-883, Method 1014, Condition A	
Gross Leak Test	MIL-STD-883, Method 1014, Condition C	
Mechanical Shock	MIL-STD-202, Method 213, Condition C	
Resistance to Soldering Heat	MIL-STD-202, Method 210	
Resistance to Solvents	MIL-STD-202, Method 215	
Solderability	MIL-STD-883, Method 2003	
Temperature Cycling	MIL-STD-883, MEthod 1010	
Vibration	MIL-STD-883, Method 2007, Condition A	



MECHANICAL DIMENSIONS (all dimensions in millimeters)

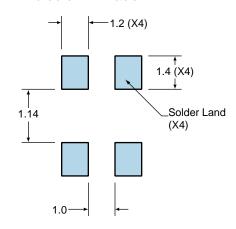




LINE	MARKING
1	E2.048 E=Ecliptek Designator

Suggested Solder Pad Layout

All Dimensions in Millimeters



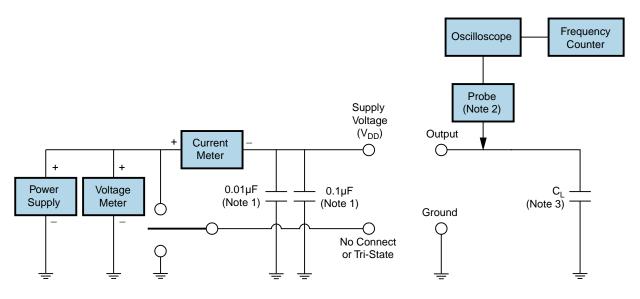
All Tolerances are ±0.1



OUTPUT WAVEFORM & TIMING DIAGRAM



Test Circuit for CMOS Output



- Note 1: An external 0.1µF low frequency tantalum bypass capacitor in parallel with a 0.01µF high frequency ceramic bypass capacitor close to the package ground and V_{DD} pin is required.
- Note 2: A low capacitance (<12pF), 10X attenuation factor, high impedance (>10Mohms), and high bandwidth (>300MHz) passive probe is recommended.
- Note 3: Capacitance value \dot{C}_L includes sum of all probe and fixture capacitance.



Recommended Solder Reflow Methods



High Temperature Infrared/Convection

T _s MAX to T _∟ (Ramp-up Rate)	3°C/second Maximum
Preheat	
- Temperature Minimum (T _s MIN)	150°C
- Temperature Typical (T _s TYP)	175°C
- Temperature Maximum (T _S MAX)	200°C
- Time (t _s MIN)	60 - 180 Seconds
Ramp-up Rate (T _L to T _P)	3°C/second Maximum
Time Maintained Above:	
- Temperature (T∟)	217°C
- Time (t∟)	60 - 150 Seconds
Peak Temperature (T _P)	260°C Maximum for 10 Seconds Maximum
Target Peak Temperature (T _P Target)	250°C +0/-5°C
Time within 5°C of actual peak (tp)	20 - 40 seconds
Ramp-down Rate	6°C/second Maximum
Time 25°C to Peak Temperature (t)	8 minutes Maximum
Moisture Sensitivity Level	Level 1



Recommended Solder Reflow Methods



Low Temperature Infrared/Convection 240°C

T _S MAX to T _L (Ramp-up Rate)	5°C/second Maximum
Preheat	
- Temperature Minimum (T _s MIN)	N/A
- Temperature Typical (T _s TYP)	150°C
- Temperature Maximum (T _s MAX)	N/A
- Time (t _s MIN)	60 - 120 Seconds
Ramp-up Rate (T _L to T _P)	5°C/second Maximum
Time Maintained Above:	
- Temperature (T∟)	150°C
- Time (t∟)	200 Seconds Maximum
Peak Temperature (T _P)	240°C Maximum
Target Peak Temperature (T _P Target)	240°C Maximum 1 Time / 230°C Maximum 2 Times
Time within 5°C of actual peak (tp)	10 seconds Maximum 2 Times / 80 seconds Maximum 1 Time
Ramp-down Rate	5°C/second Maximum
Time 25°C to Peak Temperature (t)	N/A
Moisture Sensitivity Level	Level 1

Low Temperature Manual Soldering

185°C Maximum for 10 seconds Maximum, 2 times Maximum.

High Temperature Manual Soldering

260°C Maximum for 5 seconds Maximum, 2 times Maximum.